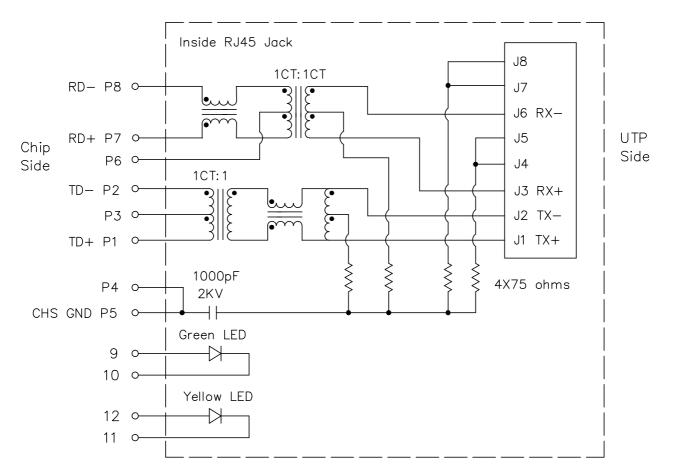


Electrical Specification @25°C

Isolation: 2250VDC 0.5mA 60sec (UTP Side to Chip Side) OCL: 350uH Minimum @100KHz 100mV with 8mADC Insertion Loss: -1.0dB Maximum @300KHz ~ 100MHz Return Loss: -20dB Minimum @1MHz ~ 10MHz / -16dB Minimum @10MHz ~ 30MHz -12dB Minimum @30MHz ~ 60MHz / -10dB Minimum @60MHz ~ 80MHz Common Mode Rejection: -30dB Minimum @1MHz ~ 50MHz -20dB Minimum @50MHz ~ 150MHz Crosstalk: -40dB Minimum @1MHz ~ 30MHz / -35dB Minimum @30MHz ~ 60MHz -30dB Minimum @60MHz ~ 100MHz

Schematics



Notes: Connect CHS GND to PCB Ground

REV.: D

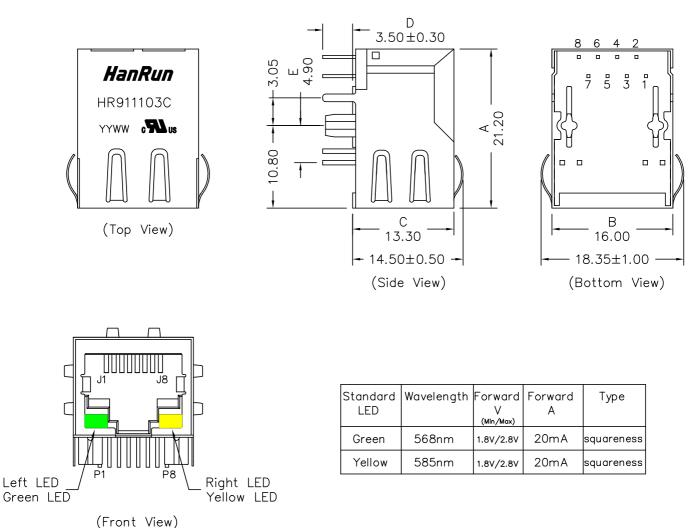
1 of 4

Address: No.16, Industrial Road Central, Industrial Zone, Xiaolan Town, Zhongshan City, Guangdong Province, China Tel: (0760)86103511 86103508 Fax: (0760)86103686 Post code: 528416 E-Mail: sales@hanrun.com http://www.hanrun.com



- RoHS Compliant (PB Free)
- Meets or Exceeds IEEE802.3 standards including 350uH Min OCL with 8mADC
- High performance for EMI suppression, Crosstalk, Return Loss and Consistent Electrical
- Minimum 2250VDC isolation per IEEE802.3 requirement
- Minimize PCB space and Simplify PCB Layout
- Less magnetic components to be placed on PCB, higher reliability and yields
- UL Recognized Component: File # E330599

Mechanical Dimensions:

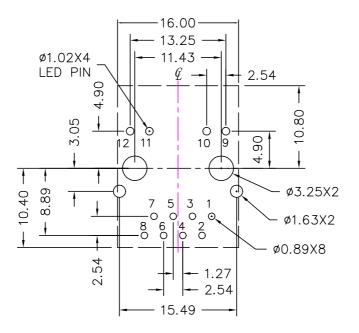


Dimensions in mm Unless otherwise specified, Tolerance: .xx ± 0.25 REV.: D

2 of 4

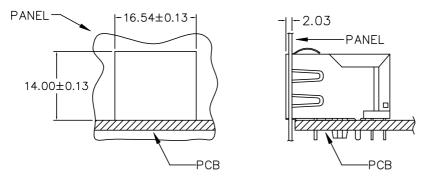
Address: No.16, Industrial Road Central, Industrial Zone, Xiaolan Town, Zhongshan City, Guangdong Province, China Tel: (0760)86103511 86103508 Fax: (0760)86103686 Post code: 528416 E-Mail: sales@hanrun.com http://www.hanrun.com

PCB Layout:



Recommended PCB layout (Component Side View) All dimension tolerance are ± 0.08 unless otherwise specified

Suggested Panel Cutout:



SUGGESTED PANEL OPENING

Dimensions in mm Unless otherwise specified, Tolerance: .xx ± 0.25 REV.: D

3 of 4

HanRi

Electronics Company Limited

Address: No.16, Industrial Road Central, Industrial Zone, Xiaolan Town, Zhongshan City, Guangdong Province, China Tel: (0760)86103511 86103508 Fax: (0760)86103686 Post code: 528416 E-Mail: sales@hanrun.com http://www.hanrun.com



Material Specification:

Housing: PA66 GF Black UL94V-0 Shield: 30u" Nickel over 0.20mm Thickness Brass Insert: PA66 GF Black UL94V-0 Phosphor Bronze 0.35mm Thickness Plating Area, 30u" gold over 50u" nickel Solder Area, 100u" tin over 50u" nickel

Mechanical Performance:

Mating force: 5 lbs Maximum Unmating force: 5 lbs Maximum Plug to Jack Retention force: 12 lbs Minimum Operating life: 750 Cycles Minimum

Operating and Storage Temperature:

Operating Temperature Range: $0^{\circ}C \sim +70^{\circ}C$ Storage Temperature Range: $-40^{\circ}C \sim +85^{\circ}C$

REV.: D

4 of 4